Software Quality Engineering:

Testing, Quality Assurance, and

Quantifiable Improvement

Jeff Tian, tian@engr.smu.edu www.engr.smu.edu/~tian/SQEbook

Chapter 16. Fault Tolerance and Safety Assurance

- Basic Concepts
- Fault Tolerance via RB and NVP
- Safety Assurance Techniques/Strategies
- Summary and Perspectives

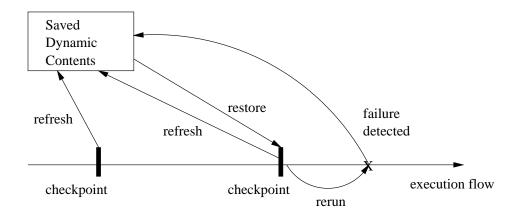
QA Alternatives

- Defect and QA:
 - ▷ Defect: error/fault/failure.
 - Defect prevention/removal/containment.
 - ▷ Map to major QA activities
- Defect prevention:
 - Error source removal & error blocking
- Defect removal: Inspection/testing/etc.
- Defect containment This Chapter:
 - ▷ Fault tolerance: local faults ⇒ system failures.
 - Safety assurance: contain failures or weaken failure-accident link.

QA and Fault Tolerance

- Fault tolerance as part of QA:
 - ▷ Duplication: over time or components
 - ▷ High cost, high reliability
 - ▷ Run-time/dynamic focus
 - ▷ FT design and implementation
 - Complementary to other QA activities
- General idea
 - ▷ Local faults not lead to system failures
 - Duplication/redundancy used
 - \triangleright redo \Rightarrow recovery block (RB)
 - ▷ parallel redundancy
 - \Rightarrow N version programming (NVP)
- Key reference (Lyu, 1995b):
 M.R. Lyu, *S/w Fault Tolerance*, Wiley, 1995.

FT: Recovery Blocks

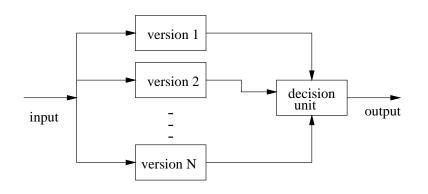


- General idea: Fig 16.1 (p.270)
 - Periodic checkpointing
 - Problem detection/acceptance test
 - Rollback (recovery)

FT: Recovery Blocks

- Periodic checkpointing
 - ▷ too often: expensive checkpointing
 - ▷ too rare: expensive recovery
 - > smart/incremental checkpointing
- Problem detection/acceptance test
 - ▷ exceptions due to in/ex-ternal causes
 - periodic vs event-triggered
- Recovery (rollback) from problems:
 - ▷ external disturbance: environment?
 - ▷ internal faults: tolerate/correct?

FT: NVP



- FT with NVP: Fig 16.2 (p.272)
 - ▷ NVP: N-Version Programming
 - Multiple independent versions
 - ▷ Dynamic voting/decision \Rightarrow FT.

FT: NVP

- Multiple *independent* versions
 - ▷ Multiple: parallel vs backup?
 - ▷ How to ensure independence?
- Support environment:
 - ▷ concurrent execution
 - ▷ switching
 - > voting/decision algorithms
- Correction/recovery?
 - ▷ p-out-of-n reliability
 - ▷ in conjunction with RB
 - ▷ dynamic vs. off-line correction

FT/NVP: Ensure Independence

- Ways to ensure independence:
 - ▷ People diversity:
 - type, background, training, teams, etc.
 - Process variations
 - ▷ Technology: methods/tools/PL/etc.
 - ▷ End result/product:
 - design diversity: high potential
 - implementation diversity: limited
- Ways to ensure design diversity:
 - ▷ People/teams
 - > Algorithm/language/data structure
 - Software development methods
 - ▷ Tools and environments
 - ▷ Testing methods and tools (!)
 - > Formal/near-formal specifications

FT/NVP: Development Process

- Programming team independence
 - Assumption: P-team independence
 ⇒ version independence
 - Maximize P-team isolation/independence
 - ▷ Mandatory rules (DOs & DON'Ts)
 - Controlled communication (see below)
- Use of coordination team
 - ▷ 1 C-team n P-teams
 - ▷ Communication via C-team
 - not P-team to P-team
 - protocols and overhead cost
 - Special training for C-team
- NVP-specific process modifications

FT/NVP: Development Phases

- Pre-process training/organization
- Requirement/specification phases:
 - ▷ NVP process planning
 - ▷ Goals, constraints, and possibilities
 - Diversity as part of requirement
 - relation to and trade-off with others
 - achievable goals under constraints
 - Diversity specification
 - Fault detection/recovery algorithm?
- Design and coding phases: enforce NVP-process/rules/protocols

FT/NVP: Development Phases

- Testing phases:
 - Cross-checking by different versions
 free oracle!
 - Focus on fault detection/removal
 - Focus on individual versions
- Evaluation/acceptance phases:
 - ▷ How N-versions work together?
 - Evidence of diversity/independence?
 - ▷ NVP system reliability/dependability?
 - Modeling/simulation/experiments
- Operational phase:
 - ▷ Monitoring and quality assurance
 - ▷ NVP-process for modification also

FT and **Safety**

- Extending FT idea for safety:
 - ▷ FT: tolerate fault
 - ▷ Extend: tolerate failure
 - ▷ Safety: accident free
 - > Weaken error-fault-failure-accident link
- FT in SSE (software safety engineering):
 - ▷ Too expensive for regular systems
 - ▷ As hazard reduction technique in SSE
 - ▷ Other related SSE techniques:
 - general redundancy
 - substitution/choice of modules
 - barriers and locks
 - analysis of FT

What Is Safety?

- *Safety:* The property of being accident-free for (embedded) software systems.
 - Accident: failures with severe consequences
 - ▷ Hazard: condition for accident
 - Special case of reliability
 - Specialized techniques
- Software safety engineering (SSE):
 - Hazard identification/analysis techniques
 - ▷ Hazard resolution alternatives
 - ▷ Safety and risk assessment
 - ▷ Qualitative focus
 - Safety and process improvement

Safety Analysis & Improvement

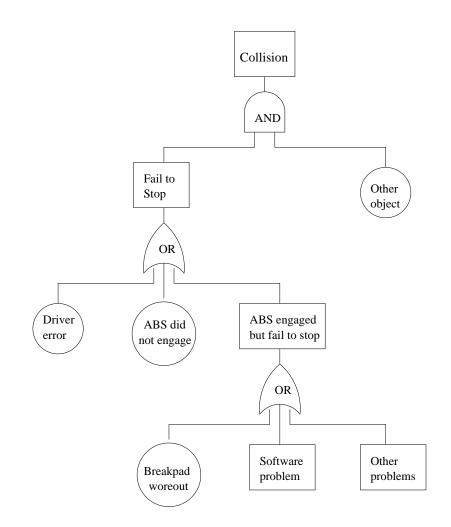
• Hazard analysis:

- ▷ Hazard: condition for accident
- ▷ Fault trees: (static) logical conditions
- Event trees: dynamic sequences
- Combined and other analyses
- ▷ Generally qualitative
- Related: accident analysis and risk assessment
- Hazard resolution
 - ▷ Hazard elimination
 - ▷ Hazard reduction
 - ▷ Hazard control
 - ▷ Related: damage reduction

Hazard Analysis: FTA

- Fault tree idea:
 - ▷ Top event (accident)
 - Intermediate events/conditions
 - ▷ Basic or primary events/conditions
 - Logical connections
 - ▷ Form a tree structure
- Elements of a fault tree:
 - Nodes: conditions and sub-conditions
 terminal vs. no terminal
 - Logical relations among sub-conditions
 AND, OR, NOT
 - Other types/extensions possible

Hazard Analysis: FTA Example



• Example FTA for an automobile accident (Fig. 16.3, p.276)

Hazard Analysis: FTA

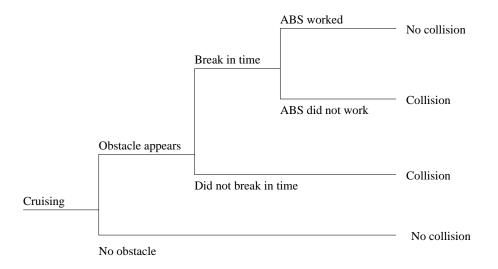
- FTA construction:
 - Starts with top event/accident
 - Decomposition of events or conditions
 - Stop when further development not required or not possible (atomic)
 - Focus on controllable events/elements
- Using FTA:
 - ▷ Hazard identification
 - *logical* composition
 - (vs. *temporal* composition in ETA)
 - ▷ Hazard resolution (more later)
 - component replacement etc.
 - focused safety verification
 - negate logical relation

Hazard Analysis: ETA

• ETA: Why?

- FTA: focus on static analysis
 (static) logical conditions
- Dynamic aspect of accidents
- ▷ Timing and temporal relations
- Real-time control systems
- Search space/strategy concerns:
 - ▷ Contrast ETA with FTA:
 - FTA: backward search
 - ETA: forward search
 - ▷ May yield different path/info.
 - ▷ ETA provide additional info.

Hazard Analysis: ETA Example



- Example ETA for an automobile accident (Fig 16.4, p.277)
- Compare/contrast with FTA a few slides back.

Hazard Analysis: ETA

- Event trees:
 - > Temporal/cause-effect diagram
 - ▷ (Primary) event and consequences
 - Stages and (simple) propagation
 - not exact time interval
 - logical stages and decisions
- Event tree analysis (ETA):
 - Recreate accident sequence/scenario
 - Critical path analysis
 - ▷ Used in hazard resolution (more later)
 - esp. in hazard reduction/control
 - e.g. creating barriers
 - isolation and containment

Hazard Elimination

- Hazard sources identification ⇒ elimination (Some specific faults prevented or removed.)
- Traditional QA (but with hazard focus):
 - ▷ Fault prevention activities:
 - education/process/technology/etc
 - formal specification & verification
 - ▷ Fault removal activities:
 - rigorous testing/inspection/analyses
- "Safe" design: More specialized techniques:
 - ▷ Substitution, simplification, decoupling.
 - ▷ Human error elimination.
 - ▷ Hazardous material/conditions↓.

Hazard Reduction

- Hazard identification ⇒ reduction (Some specific system failures prevented or tolerated.)
- Traditional QA (but with hazard focus):
 - ▷ Fault tolerance
 - Other redundancy
- "Safe" design: More specialized techniques:
 - Creating hazard barriers
 - ▷ Safety margins and safety constraints
 - Locking devices
 - Reducing hazard likelihood
 - Minimizing failure probability
 - ▷ Mostly "passive" or "reactive"

Hazard Control

- Hazard identification \Rightarrow control
 - ▷ Key: failure severity reduction.
 - ▷ Post-failure actions.
 - ▷ Failure-accident link weakened.
 - Traditional QA: not much, but good design principles may help.
- "Safe" design: More specialized techniques:
 - ▷ Isolation and containment
 - ▷ Fail-safe design & hazard scope↓
 - ▷ Protection system
 - ▷ More "active" than "passive"
 - Similar techniques to hazard reduction,
 - but focus on post-failure severity \downarrow
 - vs. pre-failure hazard likelihood↓.

Accident Analysis & Damage Control

- Accident analysis:
 - Accident scenario recreation/analysis
 possible accidents and damage areas
 - Generally simpler than hazard analysis
 - Based on good domain knowledge (not much software specifics involved)
- Damage reduction or damage control
 - Post-accident vs. pre-accident hazard resolution
 - Accident severity reduced
 - ▷ Escape route
 - ▷ Safe abandonment of material/product/etc.
 - Device for limiting damages

Software Safety Program (SSP)

- Leveson's approach (Leveson, 1995)
 Software safety program (SSP)
- Process and technology integration
 - ▷ Limited goals
 - Formal verification/inspection based
 - But restricted to safety risks
 - Based on hazard analyses results
 - ▷ Safety analysis and hazard resolution
 - Safety verification:
 - few things carried over
- In overall development process:
 - Safety as part of the requirement
 - Safety constraints at different levels/phases
 - Verification/refinement activities
 - ▷ Distribution over the whole process

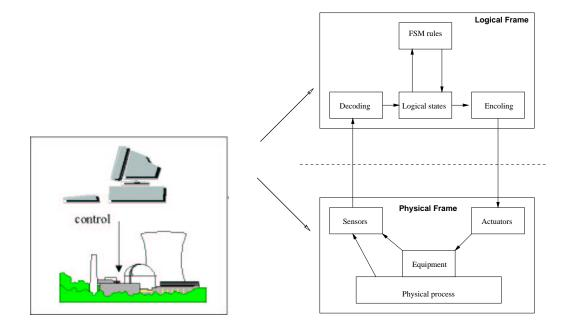
Case Study: PSC for CCSCS

- Object of study and general problems:
 - CCSCS: Computer-controlled safety-critical systems.
 - ▷ Problem: Safety and failure damage.
 - ▷ (software) reliability models unsuitable:
 - assuming large numbers of failures
 - missing damage information
 - ▷ Formal verification:
 - static vs. dynamic verification
 - need systematic assertion derivation
- Prescriptive specification checking:
 - Analyze sources of hazard
 - Derive systematic assertions
 - Dynamically check the assertions

TFM: Two-Frame-Model

- TFM: Two-Frame-Model
 - ▷ Physical frame
 - ▷ Logical frame
 - \triangleright Sensors: physical \Rightarrow logical
 - \triangleright Actuators: logical \Rightarrow physical
- TFM characteristics and comparison:
 - Interaction between the two frames
 - Nondeterministic state transitions and encoding/decoding functions
 - Focuses on symmetry/consistency between the two frames.

TFM Example



- TFM Example: Fig 16.5 (p.280).
 - ▷ physical frame: nuclear reactor
 - ▷ logical frame: computer controller

Usage of TFM

- Failure/hazard sources and scenarios:
 - ▷ Hardware/equipment failures.
 - ▷ Software failures.
 - ▷ Communication/interface failures.
 - Focus on last one, based on empirical evidence.
- Causes of communication/interface hazards:
 - ▷ Inconsistency between frames.
 - Sources of inconsistencies
 - ▷ Use of prescriptive specifications (PS)
 - Automatic checking of PS for hazard prevention

Frame Inconsistencies

- System integrity weaknesses: Major sources of frame inconsistencies in CCSCS.
- Discrete vs. continuous:
 - ▷ Logical frame: discrete
 - Physical frame: mostly continuous
 - Continuous regularity or validity of in-/extrapolation
- Total vs. partial functions:
 - ▷ Logical frame: partial function
 - ▷ Physical frame: total function
 - $\triangleright \Rightarrow$ coercion, domain/default specs, etc.

Frame Inconsistencies (II)

- Invariants and limits:
 - ▷ Logical frame: no intrinsic invariant
 - Physical frame: intrinsic invariant
 - Special case: physical limit
 - ▷ ⇒ assertions on boundaries/relations as invariants/limits to check
- Semantic gap:
 - ▷ Logical frame: image/map of the reality
 - Physical frame: physical reality
 - ▷ Syntax vs. semantics in logical frame
- General solution: to derive systematic assertions for each integrity weakness and automatically/dynamically check them.

Prescriptive Specifications (PS)

- Definition and examples:
 - > Assertion: desired system behavior.
 - ▷ Use PS in CCSCS
- PS for CCSCS:
 - > Address integrity weaknesses
 - Systematic derivation
 - ▷ How to check? dynamic/automatic
 - > Applications in case studies
 - Effectiveness and completeness

Deriving Specific PS

- Domain prescriptions:
 - > Address: partial/total function
 - ▷ Boundary: e.g., upper/lower bounds
 - ⊳ Type:
 - expected \Rightarrow normal processing
 - unexpected: provide default values or perform exception handling
- Primitive invariants
 - > Address: lack of intrinsic invariant
 - Relations based on physical law
 - Use TFM-based FTA and ETA to identify entities to check
 - ▷ e.g., conservation law:

 $\Delta P_i = P_i(t_1) - P_i(t_0) = G_i(t_0, t_1) - T_i(t_0, t_1)$

Deriving Specific PS (II)

- Safety assertions:
 - > Address: physical/safety limits
 - Directly from physical/safety limits
 - ▷ Indirect assertions:
 - related program variables
 - based on TFM-based FTA and ETA
- Image consistency assertions:
 - ▷ Address: discrete vs. continuous
 - State or status checking
 - Rate checking

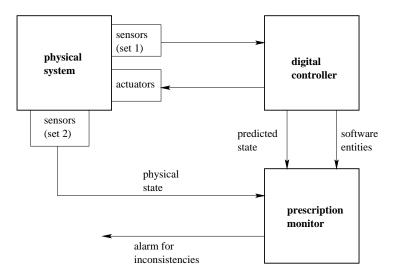
Deriving Specific PS (III)

- Entity dependency assertions:
 - Address: linkage among components (discrete/continuous and semantic gap)
 - Functional/relational dependencies
 - Operational characteristics according to physical laws
- Temporal dependency assertions:
 - ▷ Address:
 - temporal relations among components (discrete/continuous and semantic gap)
 - > Temporal relations/dependencies
 - Time delay effect according to physical laws
 - CCSCS are real-time systems

A Comprehensive Case Study

- Selecting a case study:
 - Several case studies performed
 - ▷ TMI-2: Three Mile Island accident
 - ▷ Simulator of TMI-2 accident
 - Seeding and detection of faults
- A simulator with components:
 - > digital controller (pseudo-program chart)
 - physical system with 4 process variables: power, temp, pressure, water level
 - introducing prescription monitor

Prescription Monitor in Case Study



- Prescription monitor: Fig 16.6 (p.281)
- Prescription monitor development:
 - performance constraints
 - ▷ quality/reliability of itself?
 - ▷ usage of independent sets of sensors

Case Study (II)

- Developing PS in the case study:
 - ▷ Generic assertions (domain etc.)
 - Specific assertions with examples
- Fault seeding: wide variety of faults
 - \triangleright Erroneous input from the user (1-4)
 - ▷ Wrong data types or values (5-7)
 - ▷ Programming errors (8-16)
 - ▷ Wrong reading of sensors (17-19)
- Result: all detected by prescription monitor by specific PS

Case Study Summary

- Prescriptive specification checking:
 - ▷ Based on TFM
 - Analyze system integrity weaknesses
 - Derive corresponding assertions or PS
 - Checking PS for hazard prevention
 - Appears to be effective in several case studies
- Future directions and development:
 - Apply to realistic applications
 - Prescription monitor development
 - Support for PS derivation
 - ▷ Generalization to other systems
 - e.g., embedded systems,
 - software-based heterogeneous systems...

Summary and Perspectives

- Software fault tolerance:
 - ▷ Duplication and redundancy.
 - ▷ Techniques: RB, NVP, and variations.
 - ▷ Cost and effectiveness concerns.
- SSE: Augment S/w Eng.
 - ▷ Analysis to identify hazard
 - ▷ Design for safety
 - Safety constraints and verification
 - ▷ Leveson's s/w safety program, PSC, etc.
 - ▷ Cost and application concerns.
- Comparison to other QA: Chapter 17.